

SUPPLEMENT TO THE REFRIGERATORS POLICY GUIDE:

**«ACCELERATING THE GLOBAL ADOPTION OF CLIMATE-FRIENDLY AND ENERGY-EFFICIENT REFRIGERATORS»** 



MODEL REGULATION GUIDELINES - SUPPORTING INFORMATION

**SEPTEMBER 2019** 

# ENERGY-EFFICIENT AND CLIMATE-FRIENDLY REFRIGERATORS







#### Acknowledgements

The lead authors, Brian Holuj of UNEP's United for Efficiency Initiative, Won Young Park and Nihar Shah of Lawrence Berkeley National Laboratory, and Noah Horowitz and Alex Hillbrand of the Natural Resources Defense Council would like to thank the following for their valuable contributions as reviewers:

Rashid Ali Abdallah, African Energy Commission Atef Marzouk, African Union Commission -

**Energy Division** 

Tolga Apaydin, Arçelik A.Ş.

Jochen Härlen, BSH Home Appliances Li Pengcheng, China National Institute of

Standardization
Marie Baton, CLASP
Naomi Wagura, CLASP
Philipp Munzinger, GIZ
Miriam Frisch, GIZ

Michael Kiza, East African Centre of Excellence

for Renewable Energy and Efficiency

Charles Diarra, ECOWAS Centre for Renewable

Energy and Energy Efficiency Viktor Sundberg, Electrolux

S.P. Garnaik, Energy Efficiency Services Limited

Han Wei, Energy Foundation China Antoine Durand, Fraunhofer ISI

Nora Steurer, Global Alliance for Buildings and

Construction

Miquel Pitarch, HEAT

Anett Matbadal, Independent Consultant James Wolf, Independent Consultant

Frank Gao, International Copper Association Hal Stillman, International Copper Association Kerry Song, International Copper Association Kevin Lane, International Energy Agency John Dulac, International Energy Agency Chiara Delmastro, International Energy Agency

Sommai Phon-Amnuaisuk, International

Institute for Energy Conservation

Didier Coulomb, International Institute of

Refrigeration

Gabrielle Dreyfus, Kigali Cooling Efficiency

**Program** 

Dae Hoon Kim, Korea Refrigeration & Air

**Conditioning Assessment Center** 

Hee Jeong Kang, Korea Refrigeration & Air

Conditioning Assessment Center Jinho Yoo, Korea Refrigeration & Air Conditioning Assessment Center Jun Young Choi, Korea Testing Laboratory

Tony Hong, LG Electronics Hyunho Choi, LG Electronics

Juan Rosales, Mabe

Fabio García, Organización Latinoamericana de

Energía (OLADE)

Jaime Guillén, Organización Latinoamericana de

Energía (OLADE)

Asad Mahmood, Pakistan National Energy

Efficiency & Conservation Authority

Sara Ibrahim, Regional Center for Renewable

Energy and Energy Efficiency

Maged Mahmoud, Regional Center for Renewable Energy and Energy Efficiency Kudakwashe Ndhlukula, SADC Centre for Renewable Energy and Energy Efficiency Hyun Seok Jung, Samsung Electronics Eunsung Kwon, Samsung Electronics Yongsik Cho, Samsung Electronics Lin-Jie Huang, Sanhua Holding Group Ousmane Sy, Senegalese Association of Engineers and Refrigeration Technicians Stephen Cowperthwaite, UK Department for

Environment, Food and Rural Affairs

Helena Rey De Assis, UNEP Sustainable Tourism

Madeleine Edl, UNEP U4E Marco Duran, UNEP U4E Patrick Blake, UNEP U4E Paul Kellett, UNEP U4E Souhir Hammami, UNEP U4E

Eric Antwi-Agyei, UNEP U4E - ECOWAS

Refrigerators and ACs Initiative

Morris Kayitare, UNEP U4E - Rwanda Cooling

Initiative

Toby Peters, University of Birmingham Paul Waide, Waide Strategic Efficiency

Marco Spuri, Whirlpool

Ashok Sarkar, World Bank Group

Omar Abdelaziz, Zewail City of Science and

Technology

#### **Foreword**

This document provides context on the rationale underpinning the Model Regulation Guidelines for Energy-Efficient and Climate-Friendly Refrigerating Appliances. It includes a brief explanation of the scope, product categories, and market and policy trends in energy efficiency and refrigerants. The Model Regulation Guidelines refer to International Electrotechnical Commission (IEC) 62552:2015 for testing and measuring energy consumption. Countries need to be familiar with either this standard or other approaches that they intend to pursue for their regulatory frameworks.

Refrigerating appliances expend a considerable amount of electricity during normal use, and there is a significant opportunity to cost-effectively improve energy efficiency and transition to lower global warming potential (GWP) refrigerants. Energy-efficient refrigerating appliances tend to be better insulated and therefore able to maintain temperatures during unstable electricity supply situations compared to inefficient models. United for Efficiency (U4E) has produced Country Savings Assessments (updated as of September 2019) for 150 developing and emerging economies, which project annual electricity savings, greenhouse gas emissions reductions, and utility bill savings for consumers if the countries adopt the Model Regulation Guidelines. The following table draws from the Assessments to provide examples of the estimated annual impacts in 2030 if all countries in the sample regions were to adopt the proposed minimum energy efficiency and refrigerant requirements. Various combinations of countries, beyond the simplified list below, can be considered by reviewing the full set of Country Savings Assessments.

Estimated Annual Savings starting in 2030 based on the Minimum Ambition (MEPS) Scenario				
	Electricity	Power Plants	CO2	Financial - Electricity Bill
Region	(Twh)	(500MW each)	(Million tonnes)	(Million USD)
Central				
America	5.9	3	3.5	478.3
Africa	11.3	5	7.8	910.2
South East Asia	9.1	4	6.2	979.9
West Asia	7.4	3	6.5	604.8

<sup>&</sup>lt;sup>1</sup> Country Savings Assessments are available at https://united4efficiency.org/countries/country-assessments

#### Disclaimer

The designations employed and the presentation of the material in this publication do not imply the expression of any opinion whatsoever on the part of the United Nations Environment Programme concerning the legal status of any country, territory, city or area or of its authorities, or concerning delimitation of its frontiers or boundaries. Moreover, the views expressed do not necessarily represent the decision or the stated policy of the United Nations Environment Programme, nor does citing of trade names or commercial processes constitute endorsement.

The information contained within this publication may be subject to change without notice. While the authors have attempted to ensure that the information has been obtained from reliable sources, the United Nations Environment Programme is not responsible for any errors or omissions, or for the results obtained from the use of this information. All information is provided on an "as-is" basis with no guarantee of completeness, accuracy, timeliness or of the results obtained from the use of this information, and without warranty of any kind, express or implied, including, but not limited to warranties of performance, merchantability and fitness for a particular purpose.

In no event will the United Nations Environment Programme, its related corporations, contributors, or the partners, agents or their respective employees have any liability to you or anyone else for any act and conduct in connection with or related to the information provided herein. This disclaimer applies to any damages or liability and in no event will the United Nations Environment Programme be liable to you for any indirect, consequential, exemplary, incidental or punitive damages, including lost profits, even if we have been advised of the possibility of such damages.

#### For more information, contact:

United Nations Environment Programme – United for Efficiency initiative

Economy Division
Energy, Climate, and Technology Branch
1 Rue Miollis, Building VII
75015, Paris
FRANCE

Tel: +33 (0)1 44 37 14 50 Fax: +33 (0)1 44 37 14 74

E-mail: u4e@un.org

http://united4efficiency.org/

#### **Table of Contents**

Acknowledgements	i
Foreword	ii
Disclaimer	iii
Model Regulation Guideline Scope and Product Categories	1
2. Trends in Energy Consumption and Performance Requirements of Refrig	
3. Energy-Efficiency Threshold: Benchmarking and Level for the Model Reg	
4. Recognition of Energy-Efficient Refrigerating Appliances	10
References	14
Annex 1. Product Categories of Refrigerating Appliances	16

### List of Tables

Table 1: Parameters used to define product categories in energy-efficiency standards of
refrigerating appliances
Table 2: Comparison of the Model Regulation Guidelines with select standards – refrigerators . 5
Table 3: Comparison of the Model Regulation Guidelines with select standards – refrigerator-
freezers
Table 4: Comparison of the Model Regulation Guidelines with select standards – freezers 7
Table 5: Product categories of refrigerating appliances in select economies
Table 6: Compartment-based approach of the new EU regulation
Table 7: Product categories of refrigerating appliances in the U.S., Canada, and Mexico 17
List of Figures
Figure 1: Normalised average unit energy consumption of new refrigerator-freezer
combination3
Figure 2: Annual energy consumption requirements of frost-free refrigerators in India 4
Figure 3: Comparison of maximum energy use requirements for refrigerator-freezers (25°C) 8
Figure 4: Comparison of maximum energy use requirements for refrigerators (25°C)
Figure 5: Efficiency classes of frost-free refrigerators in India
Figure 6: Efficiency classes of direct-cool refrigerators in India
Figure 7: Actual (2010–2016) and projected (2017–2030) distribution of efficiency classes of
refrigerator sales in the EU
Figure 8: Refrigerator energy use and real price trends – U.S
Figure 9: Refrigerator energy use and real price trends – Australia

#### Acronyms

AD automatic defrost

AECmax maximum annual energy consumption

AHAM Association of Home Appliance Manufacturers

ANSI American National Standards Institute

AV adjusted volume

BEE Bureau of Energy Efficiency

CA California comp compartment

DOE U.S. Department of Energy

ED Ecodesign
EL energy label
EU European Union

FR freezer

GWP global warming potential

HC hydrocarbon

IEC International Electrotechnical Commission
ISO International Organization for Standardization

LBNL Lawrence Berkeley National Laboratory

MD manual defrost

MEPS minimum energy performance standards
NAECA National Appliance Energy Conservation Act

PAD partial automatic defrost

RE refrigerator

RE-FR refrigerator-freezer S&L standards and labelling

TDID through-the-door ice dispenser

U.S. United States

U4E United for Efficiency

#### 1. Model Regulation Guideline Scope and Product Categories

Energy-efficiency standards and labelling (S&L) are based on energy consumption values obtained from test standards. While the standard for measuring refrigerator energy consumption is broadly similar across countries, a number of factors can result in variations in energy consumption values (i.e., Wh/day or kWh/year) across countries, in particular due to different specifications for ambient temperature, compartments' internal temperature, and additional features in the test procedure. Accordingly, product categories of refrigerating appliances vary based on market characteristics and regulatory perspectives. The differences in test conditions and/or use of the test results lead to different energy consumption values, which makes it difficult to compare across regions.

Table 1 shows key parameters considered in energy efficiency standards for refrigerating appliances. Tables 5. 6,7 in Annex 1 show examples of product categories defined in regional standards. The United States (U.S.) uses 18 product categories, the European Union (EU) currently uses 10, and other countries often use a similarly diverse array. However, the EU standard is being revised at the time of this writing and will not have such categories. It is expected that a streamlined approach is a reasonable starting point for those considering the Model Regulation Guidelines. Therefore, maximum energy consumption requirements are stipulated for refrigerating appliances within three broad product categories that can be adjusted in accordance with country- or region-specific market characteristics and regulatory perspectives.

Table 1: Parameters used to define product categories in energy-efficiency standards of refrigerating appliances

Structure or Type		Climate Classes	Built-in or Free Standing	Defrost	Icemaker	Size
Refrigerator	Refrigerator only, refrigerator with frozen compartment	Subtropical (ST), tropical (T), subtemperate	Free standing, built-in	Manual, automatic, partial automatic	Through- the-door ice service	e.g., a product category with
Refrigerator- Freezer	Top-mounted, bottom-mounted, side-mounted freezer	(SN), temperate (N)				adjusted volume less than 300 L
Freezer By cor	Chest (horizontal), upright (vertical) mpartment*					

<sup>\*</sup> Energy consumption requirements in the new EU standard are based on individual compartments.

Three standards are typically adopted across countries for refrigerating appliances. Many countries adopt or refer to IEC 62252 standards. For example, Brazil, China, the EU 2009

regulations, Republic of Korea, <sup>1</sup> and South Africa had/have their standards based on IEC 62552:2007, which uses an ambient temperature of 25°C. IEC 62552:2015 was recently developed to harmonize international residential refrigeration testing and efficiency metrics. China, Chinese Taipei, the EU (under revision), Indonesia, Kenya, Malaysia, and Thailand have already moved to, or are planning to, adopt the IEC 62552 standard that measures energy consumption at both 16°C and 32°C, providing improved information on the likely field performance of refrigerating appliances.

Australia and New Zealand use the harmonised test standard AS/NZS 4474:2018, which uses an ambient temperature of 32°C for minimum energy performance standards (MEPS) and 22°C for labels. India's test standard is largely consistent with the preceding AS/NZS 4474.1 standard that used an ambient temperature of 32°C.

Standards in Canada, Mexico, and the U.S. are based on the American National Standards Institute/Association of Home Appliance Manufacturers (ANSI/AHAM) test standard. The test standard is based on an ambient temperature of 32.2°C (90°F) to account for impacts of door openings and the addition of warm food on energy consumption.

Refrigerating appliances for household use are typically designed for an ambient temperature of 16°C or greater. However, some appliances are in environments with lower or higher ambient temperatures. Standards based on 32°C and 24°C (or 25°C) are consistent with many of the existing regional standards. Power consumption of refrigerating appliances does not increase in a linear scale between 16°C and 32°C (see Harrington 2015 for details). Actual performance at 25°C is closer to the performance (linearly interpolated by measured performance at 16°C and 32°C) for 24°C than that for 25°C. While 0.5 and 0.5 are mathematically the factors for 24°C, these better represent the actual performance at 25°C. Hence, the Model Regulation Guidelines have the reference temperature of 24°C (performance determined by measured performance at 16°C and 32°C) to align with the draft EU standard.

## 2. Trends in Energy Consumption and Performance Requirements of Refrigerating Appliances

In 2012, about 1.4 billion refrigerators and freezers were estimated to be in use worldwide, with an average annual electricity consumption of 450 kWh per unit (Barthel and Götz 2012). The average per-unit energy consumption of household refrigerators decreased in major economies (Figure 1), reaching less than 400 kWh per year (IEA 4E 2014). A study from an African market shows that a typical refrigerator-freezer (280 L net volume) consuming 700 kWh per year before regulations can be improved to 350–450 kWh per year or lower by suitable MEPS (U4E 2017),

-

<sup>&</sup>lt;sup>1</sup> Also known as South Korea.

and significantly better by the time that the Model Regulation Guidelines are proposed to come into effect. For example, India's energy consumption requirements for frost-free refrigerators became more stringent by about 60 per cent for the 2016–2019 period compared with 2010–2011 (Figure 2). In 2018, Mexico announced its revised standards for refrigerating appliances, aligned with the current Canada and U.S. standards. A 35 per cent energy consumption reduction is expected in comparison with the earlier version (Mexico National Commission for the Efficient Use of Energy 2018). The revision will be implemented for three years: products with capacity  $\geq$  550 L in 2018, those with 400 L  $\leq$  capacity  $\leq$  550 L in 2019, and those with capacity  $\leq$  400 L in 2020.

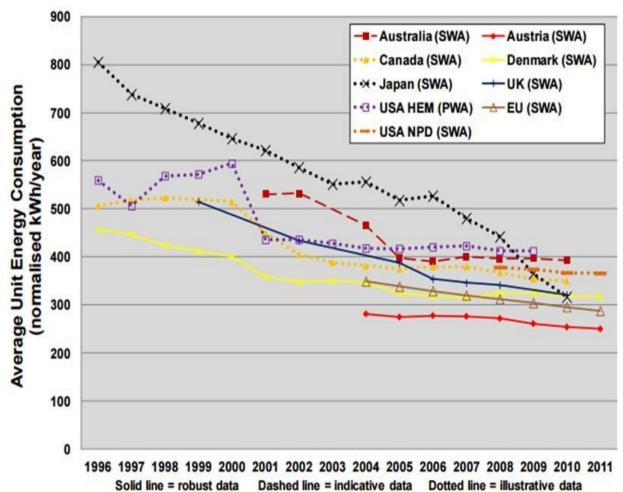


Figure 1: Normalised average unit energy consumption of new refrigerator-freezer combination

SWA = sales weighted average; PWA = product weighted average; USA HEM: data sourced from the Home Energy Magazine; USA NPD: data sources from the NPD Group's retail tracking service

Source: International Energy Agency-Energy Efficient End-Use Equipment [IEA 4E] 2014

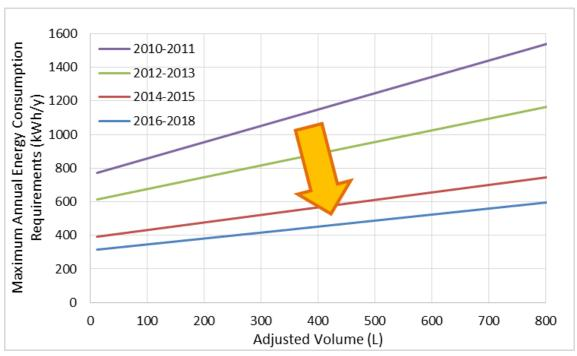


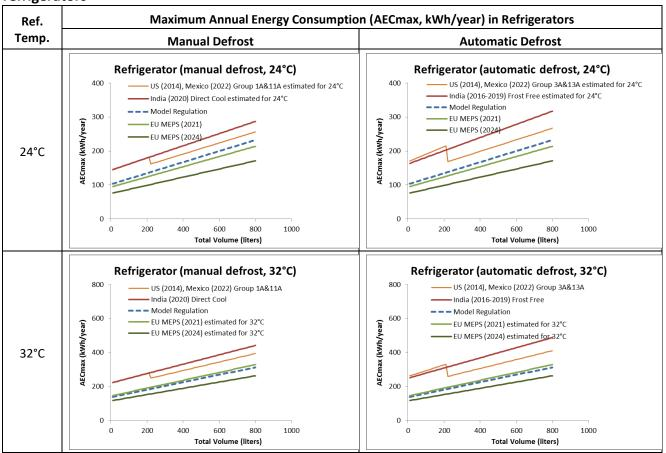
Figure 2: Annual energy consumption requirements of frost-free refrigerators in India Source: BEE (2015)

Energy use requirements are typically defined by the adjusted volumes of individual products, ambient temperature, temperatures of compartments concerned, and so on. The requirements of existing standards are not directly comparable, because there are different approaches and parameters considered, resulting in some complexity and diversity in the way these products are regulated.

## 3. Energy-Efficiency Threshold: Benchmarking and Level for the Model Regulation Guidelines

Setting requirements that are consistent with the expected market transition in major emerging economies that have robust policies provides an important policy signal to manufacturers that also sell to markets that are targets of the Model Regulation Guidelines: those with outdated, under-enforced, or no mandatory MEPS and labels. A common or comparable set of requirements will help manufacturers prepare to offer products that can be sold more broadly, with an aim to unlock greater economies of scale so that energy-efficient solutions are more widely accessible. Combining the transition toward higher efficiency with the transition toward lower-GWP refrigerants would allow the industry to exploit synergies in redesigning equipment and retooling manufacturing lines to pursue both opportunities simultaneously. Tables 2, 3, and 4 show illustrative comparisons of the Model Regulation Guidelines with select standards for reference temperatures of 24°C and 32°C.

Table 2: Comparison of the Model Regulation Guidelines with select standards – refrigerators<sup>1</sup>

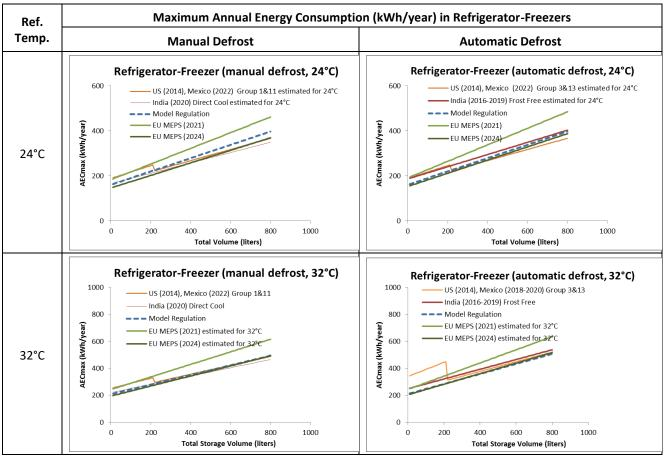


Notes:

- 1. For refrigerators, energy consumption at 24°C according to the Indian and Mexican standards is assumed to be less by 35 per cent than the energy consumption at 32°C. Energy consumption at 32°C according to the EU standard is assumed to be greater by 35 per cent than the energy consumption at 24°C.
- 2. Based on refrigerators with fresh food compartment only.

<sup>1</sup> The U.S. standard has different requirements for products of less than 220 L.

Table 3: Comparison of the Model Regulation Guidelines with select standards – refrigerator-freezers



#### Notes:

- 1. For refrigerator-freezers, energy consumption at 24°C according to the Indian and Mexican standards is assumed to be less by 25 per cent than the energy consumption at 32°C. Energy consumption at 32°C according to the EU standard is assumed to be greater by 25 per cent than the energy consumption at 24°C.
- 2. Based on two-door frost-free refrigerators with fresh food compartment volume accounting for 70 per cent of the total storage volume.

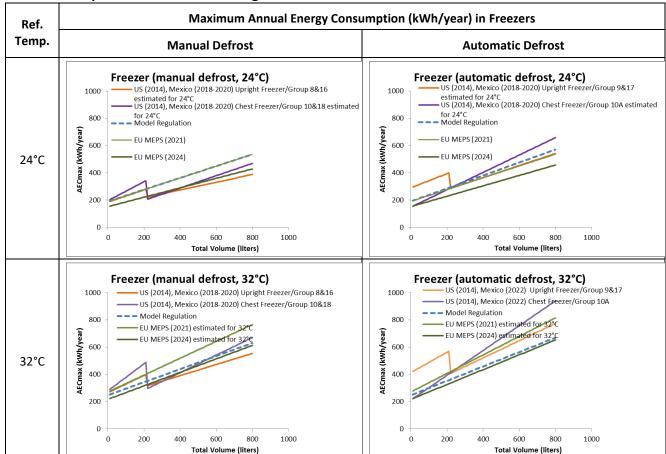


Table 4: Comparison of the Model Regulation Guidelines with select standards – freezers

Notes:

- 1. For freezers, energy consumption at 24°C according to the Indian and Mexican standards is assumed to be less by 30 per cent than the energy consumption at 32°C. Energy consumption at 32°C according to the EU standard is assumed to be greater by 20 per cent than the energy consumption at 24°C.
- 2. According to the U.S. standard, there is a dimensionless correction factor of 0.7 for energy consumption in chest freezers and 0.85 for energy consumption in upright freezers. These correction factors are applied in the comparison.
- 3. As the automatic defrost type of freezers tends to need more energy than the manual defrost type, the Model Regulation Guidelines align the requirements further with the automatic defrost type.

Figures 3 and 4 show comparisons of maximum energy use requirements for refrigerators and refrigerator-freezers in several economies, showing a trend similar to the findings discussed above, e.g., a typical refrigerator-freezer (300 L net volume) is allowed to consume 240–640 kWh per year depending on the MEPS. The Model Regulation Guidelines requirements are similar to those from the current U.S. and draft EU standards. The Model Regulation Guidelines are expected to be cost-effective in many countries, mainly because the U.S. and EU set such requirements according to robust technical and economic analyses, and these are large markets that influence the cost and availability of such products more broadly.

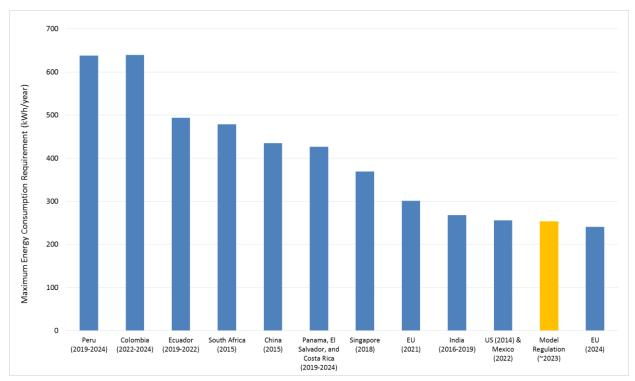


Figure 3: Comparison of maximum energy use requirements for refrigerator-freezers (25°C) Source: Lawrence Berkeley National Laboratory [LBNL] analysis Notes:

- 1. For refrigerator-freezers, energy consumption at 25°C according to standards in Colombia, Panama, El Salvador, Costa Rica, India, Mexico, Singapore, and the U.S. is assumed to be less by 25 per cent than the energy consumption at 32°C. Energy consumption at 32°C according to the EU standard is assumed to be greater by 25 per cent than the energy consumption at 25°C. South Africa's requirement is equivalent to the current EU B class.
- 2. The maximum energy use requirement for India, U.S./Mexico, and other countries are for frost-free type, refrigerator-freezers—automatic defrost with top-mounted freezer without an automatic icemaker, and refrigerator-freezers, respectively, as defined in the standards.
- 3. The comparison is based on calculations for a two-door frost-free refrigerator-freezer with 300 L storage volume and freezer compartment accounting for 30 per cent of total volume.

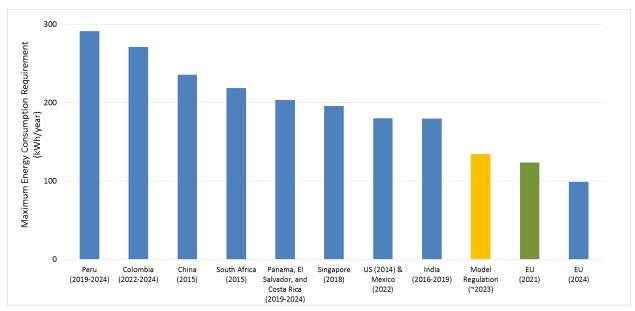


Figure 4: Comparison of maximum energy use requirements for refrigerators (25°C) Source: LBNL analysis

- a. For refrigerators (mostly small-size products), energy consumption at 25°C according to standards in Colombia, Panama, El Salvador, Costa Rica, India, Mexico, Singapore, and the U.S. is assumed to be less by 35 per cent than the energy consumption at 32°C. Energy consumption at 32°C according to the EU standard is assumed to be greater by 35 per cent than the energy consumption at 25°C. South Africa's requirement is equivalent to the current EU B class.
- b. The maximum energy use requirement for India, U.S./Mexico, and other countries are direct-cool type, compact refrigerators—manual defrost, and refrigerators without frozen compartment, respectively, as defined in the standards.
- c. The comparison is based on calculations for a one-door refrigerator with 200 L storage volume.

IEC 62552:2015 specifies test methods for determining load processing efficiency and energy consumption of specified auxiliaries (ambient controlled anti-condensation heaters and automatic icemakers). Some regional standards add load processing efficiency and/or auxiliary energy consumption to set the annual maximum energy consumption requirements. For example, the draft EU regulation adds auxiliary energy consumption for refrigerating appliances with ambient controlled anti-condensation heaters. A measure of load processing efficiency is to realistically estimate energy consumption contributed from user interactions (e.g., how much additional energy is used to remove heat from user interactions from the refrigerator such as door openings and the cooling of warm food and drinks). For example, the load processing efficiency at 24°C for energy labelling in Australia (effective from 2021 onward) is calculated based on the load processing efficiency measured at 32°C and 16°C (Harrington 2018).

Most energy-efficiency standards for refrigerating appliances have focused on energy consumption at one ambient temperature, with little attention paid to load processing efficiency at any ambient temperature or energy consumption at other ambient temperatures (Harrington 2015). These new energy consumption measurements may encourage manufacturers to

optimise the energy performance of their products under real-world conditions, but compliance costs may increase as well. Implementation of these energy consumption measurements merits further exploration and discussion.

#### 4. Recognition of Energy-Efficient Refrigerating Appliances

The high-efficiency level in the Model Regulation Guidelines is 1.5 times as efficient as the low-efficiency (i.e., maximum energy use) level, but it is similar to or less than the efficiency levels of the current best available technologies. For example, 54 of 315 frost-free refrigerator models (200–620 L) in India are estimated to meet the Model Regulation Guidelines' high-efficiency requirements (Figure 5). Only a few of the 366 direct-cool refrigerator models (40–260 L) in India are estimated to meet the Model Regulation Guidelines' high-efficiency requirements (Figure 6).

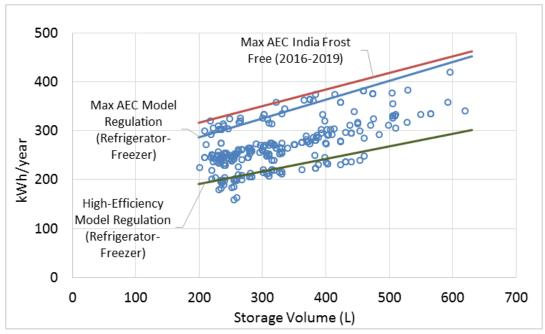


Figure 5: Efficiency classes of frost-free products in India

Source: Authors' work based on the Bureau of Energy Efficiency [BEE] database

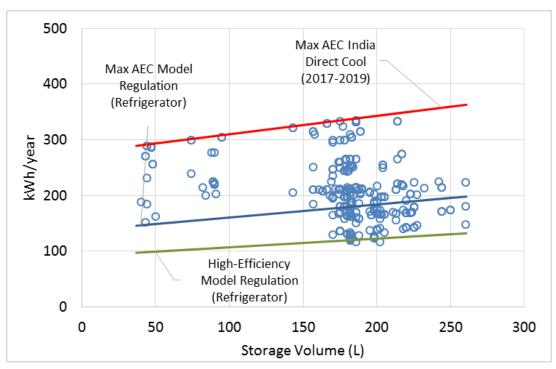


Figure 6: Efficiency classes of direct-cool refrigerators in India

Source: Authors' work based on the BEE database

Twenty-five of 32 of the most efficient (A+++) models of single-door refrigerators in the EU are estimated to meet the Model Regulation Guidelines' high-efficiency requirements, and 25 of 55 of the most efficient models of double-door refrigerator-freezers in the EU are estimated to meet those requirements. All (71 of 71) of the most efficient models of freezers in the EU are estimated to meet the Model Regulation Guidelines' high-efficiency requirements.

More than 500 million domestic refrigerators using low-GWP hydrocarbons (HCs) as refrigerants are already operating globally (United Nations Environment Programme 2015), which also enables more energy-efficient operation of the compressor compared to legacy refrigerants. Highly efficient refrigerating appliances using such lower-GWP refrigerants are commercially available today, with increasing market share globally.

R-600a (HC-600a) is the standard refrigerant for European domestic refrigerators and freezers. Topten EU (2018) and EU (2019) show that the average efficiency of refrigerating appliances in the EU region improved by 37 per cent during the 2004–2015 period. Nearly all products have been qualified as class A+ or higher since 2012 (Figure 7). The EU regulation will revert to an A–G scale, which requires a rescaling mechanism between existing and future labels. The new class G is roughly comparable with the current class A+ or even higher.

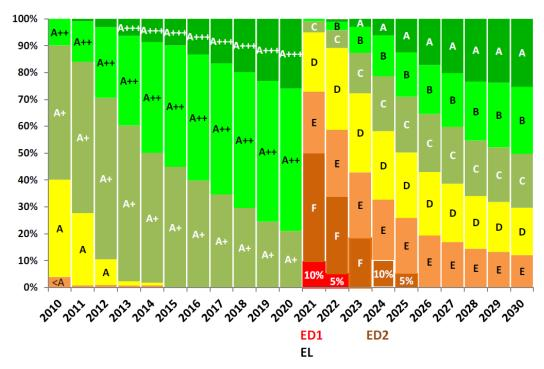


Figure 7: Actual (2010–2016) and projected (2017–2030) distribution of efficiency classes of refrigerator sales in the EU

Source: European Union [EU] 2019

Note: The new EU energy label (EL) and Ecodesign (ED) requirements will apply from 2021 onwards. The ED requirements will also improve from 2024 onwards. The share of models qualifying for the G energy-efficiency class is projected to be 10 per cent in 2021 and 5 per cent in 2022. The share of models qualifying for the F energy-efficiency class is projected to be 10 per cent in 2024 and 5 per cent in 2025.

Several studies have shown that appliance prices in real terms have continued to decline despite major efficiency improvements. For example, Van Buskirk et al. (2014) found that the introduction and updating of appliance standards, including refrigerator standards, are not associated with a long-term increase in purchase price and accelerated decline in life-cycle cost post-standards. Figures 8 and 9 show the trends in energy consumption and real prices of refrigerators in the U.S. and Australia.

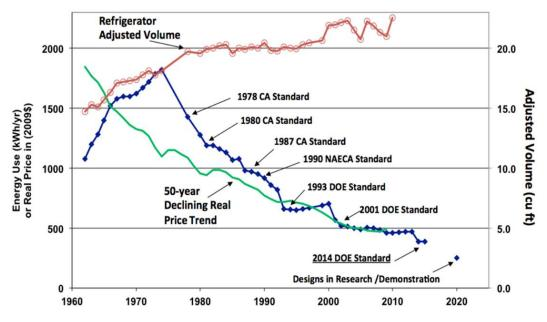


Figure 8: Refrigerator energy use and real price trends – U.S.

Source: LBNL

CA = California, DOE = U.S. Department of Energy, NAECA = National Appliance Energy Conservation Act

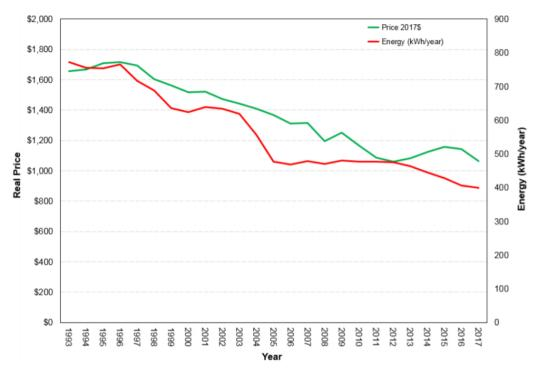


Figure 9: Refrigerator energy use and real price trends - Australia

Source: Commonwealth of Australia, Department of the Environment and Energy 2017

#### References

- Bureau of Energy Efficiency. (2015). Schedule 1 Frost Free (No-Frost) Refrigerator. Revision No. 4, December 17, 2015. India.
- Barthel, C., and Götz, T. (2012). The Overall Worldwide Saving Potential from Domestic Refrigerators and Freezers with Results Detailed for 11 World Regions. Wuppertal Institute for Climate, Environment and Energy.
  - http://www.bigee.net/media/filer public/2012/12/04/bigee doc 2 refrigerators freezers worldwide potential 20121130.pdf.
- Commonwealth of Australia, Department of the Environment and Energy (2017). *Decision Regulation Impact Statement Household Refrigerators and Freezers*. A joint initiative of Australian, State and Territory and New Zealand Governments.

  <a href="http://www.energyrating.gov.au/sites/new.energyrating/files/documents/Decision-RIS-Household-Refrigerators-Freezers.pdf">http://www.energyrating.gov.au/sites/new.energyrating/files/documents/Decision-RIS-Household-Refrigerators-Freezers.pdf</a>.
- European Union (2019). Commission Delegated Regulation (EU) .../... of 11.3.2019 supplementing Regulation (EU) 2017/1369 of the European Parliament and of the Council with regard to energy labelling of refrigerating appliances and repealing Commission Delegated Regulation (EU) No 1060/2010.
- Harrington, L. (2018). *Household Refrigerators: Energy Modelling Methodology for MEPS 2021 Compliance*. <a href="http://energyrating.gov.au/document/technical-paper-household-refrigerators-energy-modelling-methodology-meps-2021-compliance">http://energyrating.gov.au/document/technical-paper-household-refrigerators-energy-modelling-methodology-meps-2021-compliance</a>.
- Harrington, L. (2015). Household Refrigeration Appliances: New Star Rating Algorithm Proposal for the IEC Test Method Development of a New Star Rating System for Household Refrigerators and Freezers in Australia and New Zealand Using Test Method IEC62552-3. <a href="http://energyrating.gov.au/document/report-household-refrigeration-appliances-new-star-rating-algorithm-proposal-iec-test">http://energyrating.gov.au/document/report-household-refrigeration-appliances-new-star-rating-algorithm-proposal-iec-test</a>.
- International Energy Agency–Energy Efficient End-Use Equipment (2014). *Mapping and Benchmarking for Domestic Refrigerated Appliances.*
- Mexico National Commission for the Efficient Use of Energy (2018). *Mejora en 35 per cent la Eficiencia de los Refrigeradores Domésticos en México*. 2 July. <a href="https://www.gob.mx/conuee/articulos/mejora-en-35-la-eficiencia-de-los-refrigeradores-domesticos-en-mexico">https://www.gob.mx/conuee/articulos/mejora-en-35-la-eficiencia-de-los-refrigeradores-domesticos-en-mexico</a>. Accessed on 16 July 2019.
- Topten EU (2018). Household Refrigerators and Freezers: Recommendations for Policy Design.

  <a href="http://www.topten.eu/uploads/File/20180124">http://www.topten.eu/uploads/File/20180124</a> Domestic refrigeration PolicyRecommenda tions.pdf</a>

- United for Efficiency and the Global Environment Facility (2017). *Accelerating the Global Adoption of Climate-Friendly and Energy-Efficient Refrigerators*. <a href="https://united4efficiency.org/wp-content/uploads/2017/11/U4E-RefrigerationGuide-201801-Final-R1-1.pdf">https://united4efficiency.org/wp-content/uploads/2017/11/U4E-RefrigerationGuide-201801-Final-R1-1.pdf</a>.
- United Nations Environment Programme (2015). *Montreal Protocol on Substances that Deplete the Ozone Layer. Report of the UNEP Technology and Economic Assessment.* Nairobi. <a href="http://conf.montreal-protocol.org/meeting/mop/mop-27/presession/Background-per-cent20Documents-per-cent20are-per-cent20available-per-cent20in-per-cent20English-per-cent20only/TEAP">http://conf.montreal-protocol.org/meeting/mop/mop-27/presession/Background-per-cent20Documents-per-cent20are-per-cent20available-per-cent20in-per-cent20English-per-cent20only/TEAP Task-Force-XXVI-9 Update-Report September-2015.pdf.
- Van Buskirk, R.D., Kantner, C.L.S., Gerke, B.F., and Chu, S. (2014). "A Retrospective Investigation of Energy Efficiency Standards: Policies May Have Accelerated Long Term Declines in Appliance Costs." *Environmental Research Letters* 9 (114010). https://iopscience.iop.org/article/10.1088/1748-9326/9/11/114010/pdf.

#### Annex 1. Product Categories of Refrigerating Appliances

Table 5: Product categories of refrigerating appliances in select economies

India	Singapore	Republic of Korea	EU (old) and several countries in Asia, Africa, Latin America	Australia, New Zealand
1. Direct-cool	1. RE without FR	1. RE	1. RE with one or more fresh-	1. RE without a low-
RE	(AV≤900L)	2. RE-FR (AV<500L)	food comps	temperature comp, AD
2. Frost-free	2. RE with FR (AV≤300L)	3. RE-FR (500L≤AV<1000L	2. RE-cellar, cellar, and wine	2. RE with or without an ice
RE	3. RE with FR	without TDID)	storage with a 0-star comp	making comp, MD (bar
	(300L <av≤900l)< td=""><td>4. RE-FR (500L≤AV&lt;1000L</td><td>3. RE-chiller and RE with a 0-</td><td>refrigerators)</td></av≤900l)<>	4. RE-FR (500L≤AV<1000L	3. RE-chiller and RE with a 0-	refrigerators)
	4. RE with FR and TDID	with TDID)	star comp	3. RE with or without an ice
	(AV≤900L)	5. RE-FR (AV≥1000L	4. RE with a 1-star comp	making comp, includes a short-
		without TDID)	5. RE with a 2-star comp	term frozen food comp
		6. RE-FR (AV≥1000L with	6. RE with a 3-star comp	4. RE-FR, RE with AD, FR with
		TDID)	7. RE-FR	MD
		Freezer-only type not	8. Upright FR	5B. RE-FR, AD, bottom-
		included	9. Chest FR	mounted FR
			10. Multi-use and other	5S. RE-FR, AD, side by side
			refrigerating appliances	5T. RE-FR, AD, top-mounted FR
				6C. Chest FR, all defrost types
				6U. Vertical FR, MD
				7. Vertical FR, AD

AD = automatic defrost, AV = adjusted volume, comp = compartment, FR = freezer, MD = manual defrost, RE = refrigerator, RE-FR = refrigerator-freezer, TDID = through-the-door ice dispenser

Table 6: Compartment-based approach of the new EU regulation

Compartment Type	Modelling Parameters		<b>Correction Factors</b>	
Pantry				
Wine storage				
Cellar				
Fresh food	Adjusted volume factor			
Chill	Refrigerator-freezer	Manual defrost	Freestanding	Number of doors or
0-star & icemaking	combination factor	Automatic defrost	Built-in	compartments, whichever is lowest
1-star	<ul> <li>Energy consumption parameter</li> </ul>			
2-star	'			
3-star				
Freezer (4-star)				

Table 7: Product categories of refrigerating appliances in the U.S., Canada, and Mexico

	U.S., Canada, and Mexico
1	RE-FR and RE other than all-RE with MD
1A	All-RE—MD
2	RE-FR—PAD
3	RE-FR—AD with top-mounted FR without an automatic icemaker
3-BI	Built-in RE-FR—AD with top-mounted FR without an automatic icemaker
31	RE-FR—AD with top-mounted FR with an automatic icemaker without TTID
3I-BI	Built-in RE-FR—AD with top-mounted FR with an automatic icemaker without TTID
3A	All-RE—AD
3A-BI	Built-in all-RE—AD
4	RE-FR—AD with side-mounted FR without an automatic icemaker
4-BI	Built-in RE-FR—AD with side-mounted FR without an automatic icemaker
41	RE-FR—AD with side-mounted FR with an automatic icemaker without TTID
4I-BI	Built-in RE-FR—AD with side-mounted FR with an automatic icemaker without TTID
5	RE-FR—AD with bottom-mounted FR without an automatic icemaker
5-BI	Built-in RE-FR—AD with bottom-mounted FR without an automatic icemaker
51	RE-FR—AD with bottom-mounted FR with an automatic icemaker without TTID
5I-BI	Built-in RE-FR—AD with bottom-mounted FR with an automatic icemaker without TTID
5A	RE-FR—AD with bottom-mounted FR with TTID
5A-BI	Built-in RE-FR—AD with bottom-mounted FR with TTID
6	RE-FR—AD with top-mounted FR with TTID
7	RE-FR—AD with side-mounted FR with TTID
7-BI	Built-in RE-FR—AD with side-mounted FR with TTID
8	Upright FR with MD
9	Upright FR with AD without an automatic icemaker
91	Upright FR with AD with an automatic icemaker
9-BI	Built-in upright FR with AD without an automatic icemaker
9I-BI	Built-in upright FR with AD with an automatic icemaker
10	Chest FR and all other FR except compact FR
10A	Chest FR with AD
11	Compact RE—FR and RE other than all-RE with MD
11A	Compact all-RE—MD
12	Compact RE-FR—PAD
13	Compact RE-FR—AD with top-mounted FR
131	Compact RE-FR—AD with top-mounted FR with an automatic icemaker
13A	Compact all-RE—AD
14	Compact RE-FR—AD with side-mounted FR
141	Compact RE-FR—AD with side-mounted FR with an automatic icemaker
15	Compact RE-FR—AD with bottom-mounted FR
151	Compact RE-FR—AD with bottom-mounted FR with an automatic icemaker
16	Compact upright FR with MD
17	Compact upright FR with AD
18	Compact chest FR

PAD = partial automatic defrost

